

FEEL THE DIFFERENCE



ABOUT US

Established in the year 2014, iLux Electricals Pvt. Ltd. is a newly emerged enterprise that provides intelligent lighting solutions for both indoor and outdoor requirements. It was incepted with a motive to provide high-quality products and components for intelligent lighting solutions. We maintain a huge variety of indoor and outdoor products which are best in quality, elegant in design, superior in features, energy-efficient and are available for any possible lighting applications. These world-class products are superior in performance and are known for their longer shelf life. Our experts work hard to know the requirements of patrons. Together with this, our team members are in constant dialogue with the clients & customers that help them cater to their exact needs.



VISION

Offering affordable world-class quality lighting products & solutions with integrity and honesty and building healthy relations with our employees, customers, channel partners & associates to achieve our vision consistently.



MISSION

To be recognized as the most trusted & reliable brand among our customers and the society we live in and to make India lit by offering high performance & global standard products at affordables prices.





FOUNDERS STORY

iLux Electricals was set up in the year 2014 by two lighting industries young professionals by combining their work experience with some of the world-class companies like Vossloh Schwabe - Germany, Panasonic - Japan, Havells & Anchor by Panasonic.



SANDEEP AGRAWAL

CEO & Founder




HOLGER HOFFMANN

Co-Founder

With 40+ years of experience in lighting & designing experience in the LED Lighting work area, Sandeep Agrawal & Holger Hoffmann introduces iLux Lightings in India, as a way to make it more affordable and cost-effective for its customers to upgrade to efficient lighting.

iLux electricals began with a dream to change the image of the lighting industry & products in India and to serve world-class lighting products with intelligence incorporation.





LED PANEL LIGHT

Aluminium Body, Recessed Mounting

MOONLIGHT SERIES



MODEL: IE - 001

POWER: 9W/12W/15W/18W/22W

SHAPE: Round/Square

VOLTAGE: 85-265V

COLOR: WH/WW/NW/3 in 1



- Premium Aluminium Die Casting
- High Lumen, Low Glare
- Uniform Bright Light
- **BIS Certified**



LED PANEL LIGHT

Aluminium Body, Surface Mounting

STELLAR SERIES



MODEL: IE - 002

POWER: 12W/15W/22W

SHAPE: Round/Square

VOLTAGE: 85-265V

COLOR: WH/ WW/ NW



- Premium Aluminium Die Casting
- High Lumen, Low Glare
- Uniform Bright Light
- **BIS Certified**



LED PANEL

PC Body, Recessed Mounting (Rimless)

COMET SERIES



MODEL: IE - 003

POWER: 12W/18W/22 W

SHAPE: Round/Square

VOLTAGE: 85 - 265V

COLOR: WH/ WW/ NW



- Polycarbonate Body
- High Lumen, Low Glare
- **Uniform Bright Light**
- **BIS Certified**



LED PANEL

PC Body, Surface Mounting

UFO SERIES



MODEL: IE - 004

POWER: 9W/15W/18W/24W/36W

SHAPE: Round/Square

VOLTAGE: 85 - 265V

COLOR: WH/ WW



- Single Holder For All Wattages
- No Flickering Due To Copper Bars
- No Noise
- **Energy-saving & Environment Friendly**
- Safe & Reliable
- BIS Certified



(Movable) - Aluminium Body, Recessed Mounting

UNI-SPHERE SERIES



MODEL: IE - 005

POWER: 4W/7W/12W/15W/

20W/25W

SHAPE: Round/Square

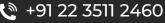
VOLTAGE: 85 - 265V

COLOR: WH/ WW/ NW



- Premium Aluminium Die Casting
- High Lumen, Low Glare
- Uniform Bright Light
- **BIS Certified**





(Fixed) - Aluminium Body. Recessed Mounting

ASTRA SERIES



MODEL: IE - 006

POWER: 7W/ 12W/ 15W

SHAPE: Round

VOLTAGE: 85 - 265V

COLOR: WH/NW/WW/



- Protect From Dust & Insects
- **Good Colour Quality**
- High-Intensity Light
- Narrow Beam
- **BIS Certified**



(BUTTON) - Aluminium Body

MERCURY SERIES



MODEL: IE - 007

POWER: 1W/3W

SHAPE: Round / Square

VOLTAGE: 85 - 265V

COLOR: WH/ WW/ NW/ R/G/B



- Narrow Beam
- Premium Aluminium Die Casting
- Uniform Bright Light
- High Lumen, Low Glare
- **BIS Certified**



(STRIKER)

NEPTUNE SERIES



MODEL: IE -008

POWER: 3W

SHAPE: Round/Square


VOLTAGE: 85 - 265V

COLOR: WH/WW/NW/R/G/B



- Narrow Beam
- Premium Aluminium Die Casting
- Uniform Bright Light
- High Lumen, Low Glare
- BIS Certified





STREET LIGHT

TWILIGHT SERIES

REGULAR



MODEL: IE - 009

POWER: 24W/30W/36W/50W/

72W/100W/150W

VOLTAGE: 95 - 290V

COLOR: WH/ WW

LENS

- NO UV Radiation
- High Quality Driver
- 50,000 Hours Life Span
- IP 65
- No Flickering
- **BIS Certified**





FLOOD LIGHT

(Down Choke) - Aluminium Body

VENUS SERIES



MODEL: IE - 0010

POWER: 30W/ 50W/ 72W/ 100W/

150W/200W

VOLTAGE: 95 - 290V

COLOR: WH/ WW



- Tuffen Glass For High **Protection Of Led**
- IP65 Water Proof
- **BIS Certified**
- No Flickering
- Wide Area Coverage



